### Gender Pay Gap Report comparison 2020/21 to 2021/22

## Mean

2020/21

Total number of males 14 resulting in a difference of 57.9% Total number of females 238

2021/22

Total number of males 17 resulting in a difference of 52.0% Total number of females 217

Median

2020/21

Total number of males 14 resulting in a difference of 31.2%

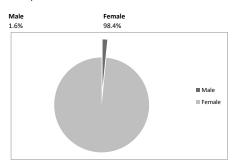
Total number of females 238

2021/22

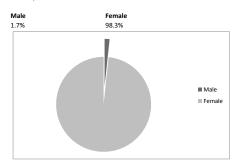
Total number of males 17 resulting in a difference of 25.6% 217

### Pay Quartiles

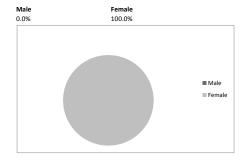
### 2020/21 Lower quartile



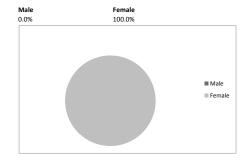
# 2021/22 Lower quartile



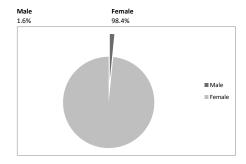
# Lower middle quartile



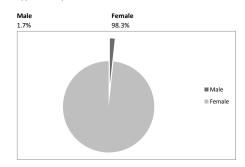
# Lower middle quartile



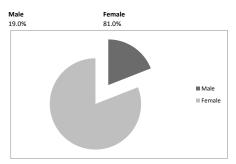
### Upper middle quartile



# Upper middle quartile



#### Upper quartile



# Upper quartile

